OFFICE OF STRUCTURES STRUCTURAL DETAIL MANUAL

Chapter 04

MAINTENANCE OF TRAFFIC (MOT)

GENERAL NOTES

Concrete: All concrete shall conform to Mix. No. 6 (4500 psi).

Welded Steel Wire Fabric: All wire fabric shall be 6 x 6 - W2.9 x W2.9.

Reinforcing Steel: Reinforcing steel shall conform to ASTM A 615 Grade 60.

Structural Steel: All structural steel conform to ASTM A 709 Grade 36 or better.

All anchor bolts shall be ASTM A 325 unless otherwise specified on details. Anchor Bolts:

Connector Loop: $\frac{1}{4}$ " ϕ galvanized or stainless steel rod. Stainless steel rods shall conform

to ASTM A 276 for the type specified, galvanizing shall conform to ASTM A 153.

Connector Pin:

The $I^{1}\!\!/_{4}$ " x 25" connector pin shall be a threaded rod or bolt conforming to ASTM A 307, Grade A. Nuts shall conform to ASTM A 563, Grade DH or DH3 or ASTM A 94, Grade 2H. Washers shall conform to ASTM F 436. The connector pin, nuts and washers shall be galvanized in conformance with ASTM A 153.

Other Connector Devices: Contractor may use any other connection devices between barrier sections

in lieu of the pin and loop, provided they appear on S.H.A. standard plates

and have written approval of Chief Engineer.

Temporary Shield:

When specified on the Plans, a shield shall be connected to the temporary precast concrete barrier. The shield shall be designed, furnished, and installed by the Contractor. The height of the shield shall be 6 ft - 6 in above the roadway surface, and shall have no cracks or openings through which material or debris can pass. The shield will not be measured but the cost will be

incidental to the pertinent Temporary Concrete Traffic Barrier for

Maintenance of Traffic item.

METHODS OF ANCHORAGE CONNECTION TO CONCRETE DECKS

EXISTING BRIDGE DECK TO BE REMOVED.

Holes for anchor bolts in existing bridge deck shall be drilled. Use $1\frac{1}{4}$ " ϕ bolts with $5\frac{1}{2}$ " x $5\frac{1}{2}$ " \times $\frac{3}{4}$ square washer under existing deck slab, as shown. Bolts shall be of sufficient length that when nut is tight, all the threads of the nut are engaged. Provide Type 'A' plain washer SAE N (narrow) for each $\frac{1}{4}$ ' $\frac{4}{4}$ ' $\frac{4}{4}$ bolt at connection plate.

EXISTING BRIDGE DECK TO REMAIN.

Holes for anchor bolts in existing bridge deck shall be cored. Use $1\frac{1}{4}$ " Φ bolts with $5\frac{1}{2}$ " \times $5\frac{1}{2}$ " x $\frac{3}{4}$ " square washer under existing deck slab, as shown. Bolts shall be of sufficient length that when nut is tight, all the threads of the nut are engaged. Provide Type 'A' plain washer SAE N (narrow) for each $1^1/4^{\prime\prime}$ \$\phi\$ bolt at connection plate. The Contractor is alerted that as little damage as possible shall be done to the existing reinforcement steel. Therefore, the Contractor shall locate the reinforcement steel and space the bolts to miss the reinforcement steel, all as directed by the Engineer. Fill all cored holes with epoxy grout after barrier is removed. (See below for grout composition).

NEW BRIDGE DECK

1/4" ϕ bolt to be placed in an epoxy coated open coil anchor insert (cast in slab) having a minimum working load tension strength of 16 000 lb and shear strength of 13 000 lb with a minimum $7\frac{1}{2}$ " length. Coil to be tapped for a $1\frac{1}{4}$ " N.C. thread bolt. No insert shall be longer than slab depth minus I". Provide Type 'A' plain washer SAE N (narrow) for each $1\frac{1}{4}$ " $\frac{1}{4}$ " $\frac{1}{4}$ " bolt at connection plate. Fill all inserts with epoxy grout after barrier is removed (See below for grout composition).

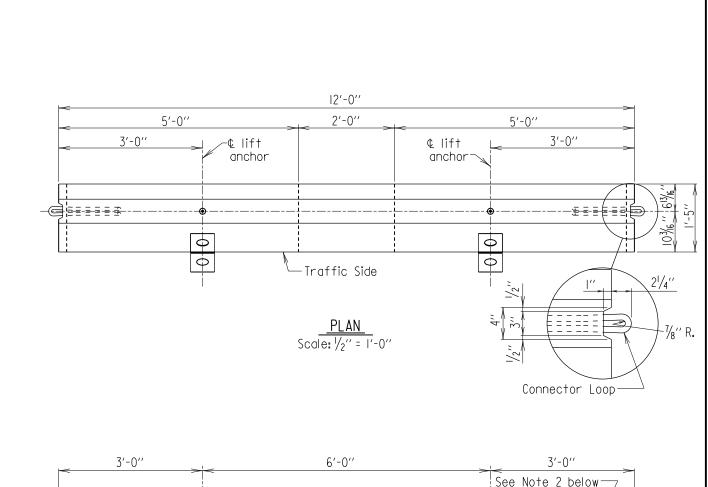
The option to use bolts in drilled holes in lieu of the coiled insert is no longer allowed.

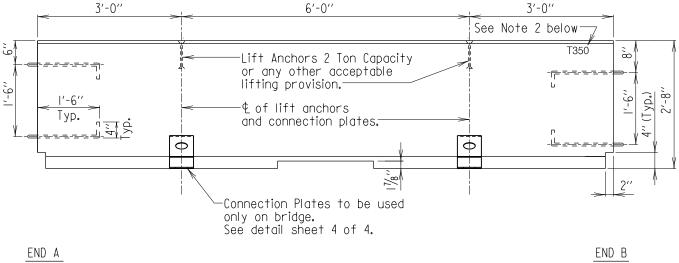
GROUT COMPOSITION

Any areas of bridge decks, to remain in place, damaged as a result of anchoring temporary concrete barriers (anchor holes, etc.) shall be repaired to the satisfaction of the Engineer using an epoxy grout conforming to 902.II (d).

> APPROVAL STATE OF MARYLAND
> DEPARTMENT OF TRANSPORTATION C.S Freedman DIRECTOR STATE HIGHWAY ADMINISTRATION OFFICE OF STRUCTURES DATE: 01/21/2013 VERSION TEMPORARY PRECAST SINGLE FACE F-TYPE CONCRETE BARRIER 1.0 SHEET ___ OF_ 4 DETAIL NO. MOT-101

MAINTENANCE 유





ELEVATION
Scale: 1/2" = 1'-0"

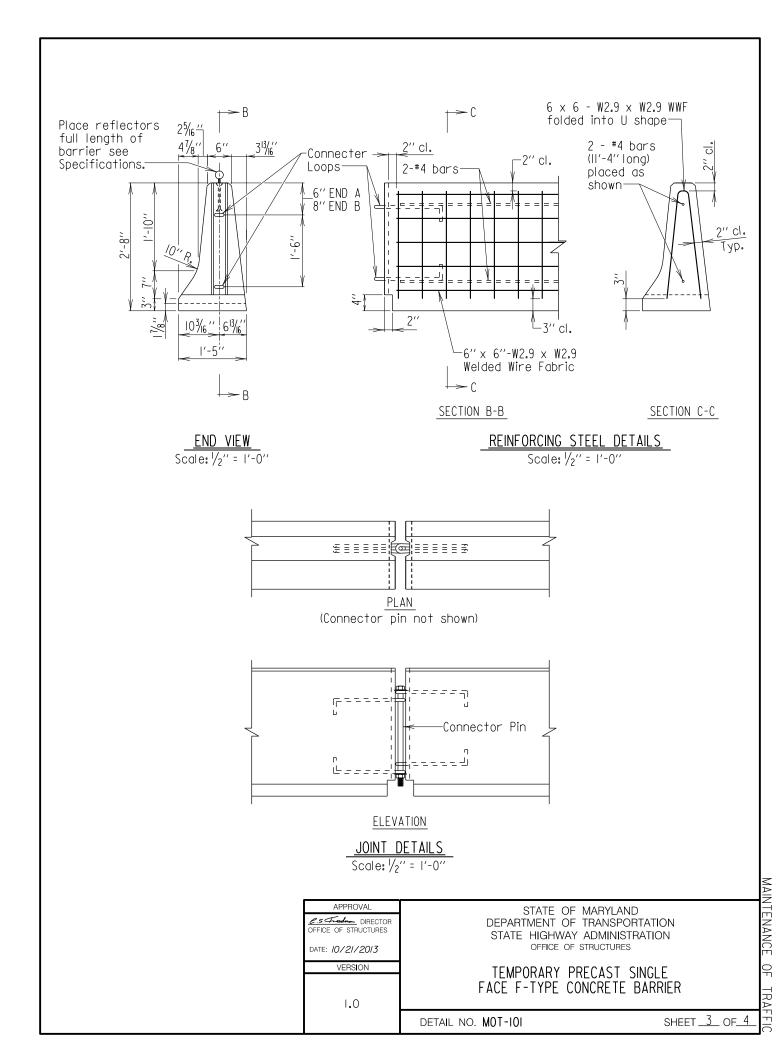
Notes:

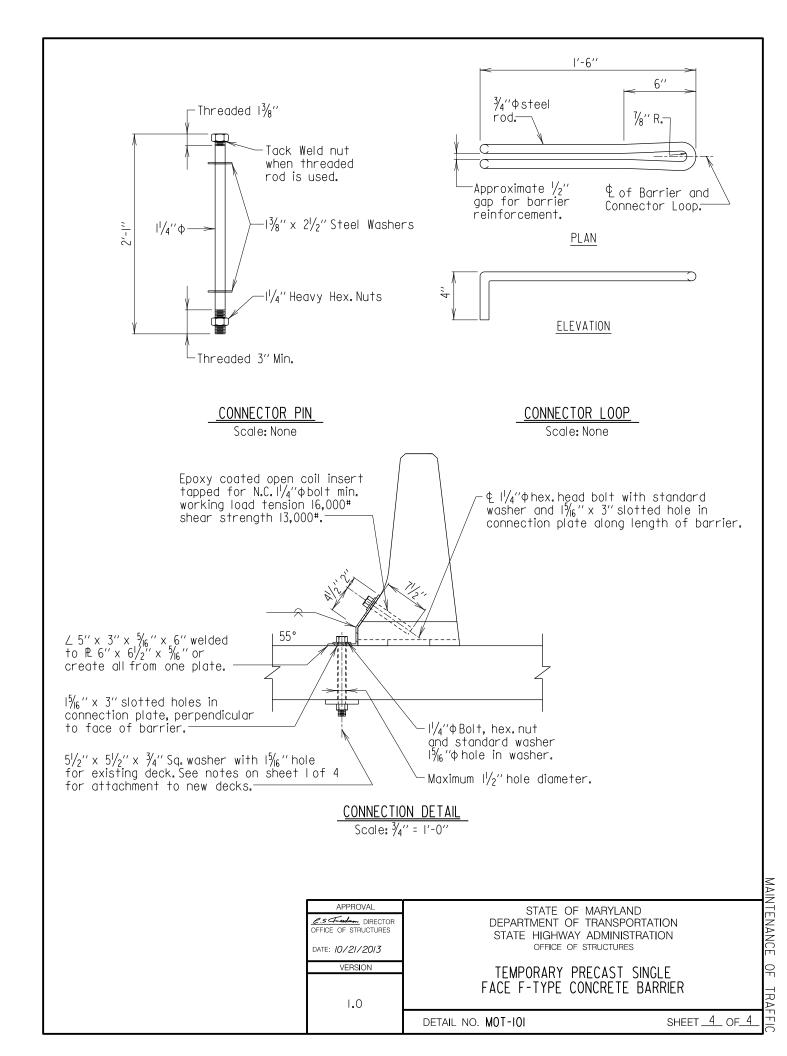
- I. One connector pin shall be furnished with each barrier. The cost of the connector pin shall be incidental to the item precast temporary concrete barrier.
- 2.All barriers shall have "T350" imprinted on top end of barrier. Imprint shall have a minimum depth of 1/4" and a minimum height of 2".

APPROVAL	STATE OF MARYLAND		
C.S Trudom DIRECTOR DEFICE OF STRUCTURES	DEPARTMENT OF TRANSPORTATION STATE HIGHWAY ADMINISTRATION OFFICE OF STRUCTURES		
DATE: 10/21/2013			
VERSION	TEMPORARY PRECAST SINGLE		
١.٥	FACE F-TYPE CONCRETE BARRIER		

DETAIL NO. MOT-101 SHEET 2 OF 4

MAINTENANCE





GENERAL NOTES

Concrete: All concrete shall conform to Mix. No. 6 (4500 psi).

Welded Steel Wire Fabric: All wire fabric shall be 6 x 6 - W2.9 x W2.9.

Reinforcing Steel: Reinforcing steel shall conform to ASTM A 615 Grade 60.

Structural Steel: All structural steel conform to ASTM A 709 Grade 36 or better.

All anchor bolts shall be ASTM A 325 unless otherwise specified on details. Anchor Bolts:

Connector Loop: $\frac{1}{4}$ " ϕ galvanized or stainless steel rod. Stainless steel rods shall conform

to ASTM A 276 for the type specified, galvanizing shall conform to ASTM A 153.

Connector Pin:

The $I^{1}\!\!/_{4}$ " x 25" connector pin shall be a threaded rod or bolt conforming to ASTM A 307, Grade A. Nuts shall conform to ASTM A 563, Grade DH or DH3 or ASTM A 94, Grade 2H. Washers shall conform to ASTM F 436. The connector pin, nuts and washers shall be galvanized in conformance with ASTM A 153.

Other Connector Devices: Contractor may use any other connection devices between barrier sections

in lieu of the pin and loop, provided they appear on S.H.A. standard plates

and have written approval of Chief Engineer.

Temporary Shield:

When specified on the Plans, a shield shall be connected to the temporary precast concrete barrier. The shield shall be designed, furnished, and installed by the Contractor. The height of the shield shall be 6 ft - 6 in above the roadway surface, and shall have no cracks or openings through which material or debris can pass. The shield will not be measured but the cost will be

incidental to the pertinent Temporary Concrete Traffic Barrier for

Maintenance of Traffic item.

METHODS OF ANCHORAGE CONNECTION TO CONCRETE DECKS

EXISTING BRIDGE DECK TO BE REMOVED.

Holes for anchor bolts in existing bridge deck shall be drilled. Use $1\frac{1}{4}$ " ϕ bolts with $5\frac{1}{2}$ " x $5\frac{1}{2}$ " \times $\frac{3}{4}$ square washer under existing deck slab, as shown. Bolts shall be of sufficient length that when nut is tight, all the threads of the nut are engaged. Provide Type 'A' plain washer SAE N (narrow) for each $\frac{1}{4}$ ' $\frac{4}{4}$ ' $\frac{4}{4}$ bolt at connection plate.

EXISTING BRIDGE DECK TO REMAIN.

Holes for anchor bolts in existing bridge deck shall be cored. Use $1\frac{1}{4}$ " Φ bolts with $5\frac{1}{2}$ " \times $5\frac{1}{2}$ " \times $\frac{1}{4}$ square washer under existing deck slab, as shown. Bolts shall be of sufficient length that when nut is tight, all the threads of the nut are engaged. Provide Type 'A' plain washer SAE N (narrow) for each $\frac{1}{4}$ " bolt at connection plate. The Contractor is alerted that as little damage as possible shall be done to the existing reinforcement steel. Therefore, the Contractor shall locate the reinforcement steel and space the bolts to miss the reinforcement steel, all as directed by the Engineer. Fill all cored holes with epoxy grout after barrier is removed. (See below for grout composition).

NEW BRIDGE DECK

1/4" ϕ bolt to be placed in an epoxy coated open coil anchor insert (cast in slab) having a minimum working load tension strength of 16 000 lb and shear strength of 13 000 lb with a minimum $7\frac{1}{2}$ " length. Coil to be tapped for a $1\frac{1}{4}$ " N.C. thread bolt. No insert shall be longer than slab depth minus I". Provide Type 'A' plain washer SAE N (narrow) for each $1\frac{1}{4}$ " $\frac{1}{4}$ " $\frac{1}{4}$ " bolt at connection plate. Fill all inserts with epoxy grout after barrier is removed (See below for grout composition).

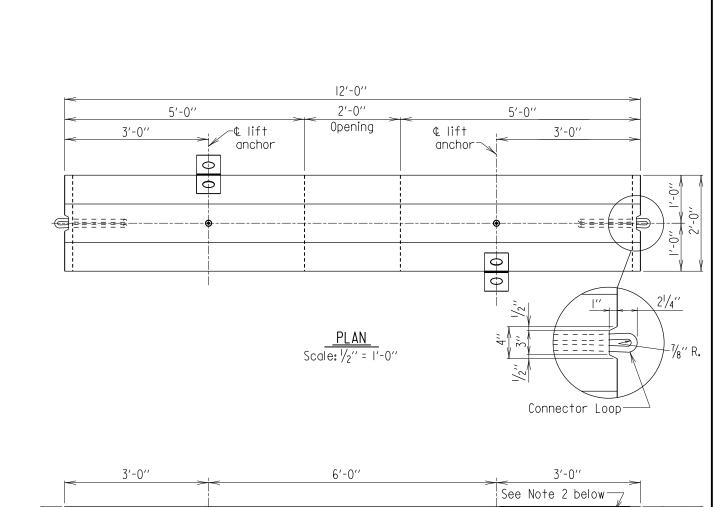
The option to use bolts in drilled holes in lieu of the coiled insert is no longer allowed.

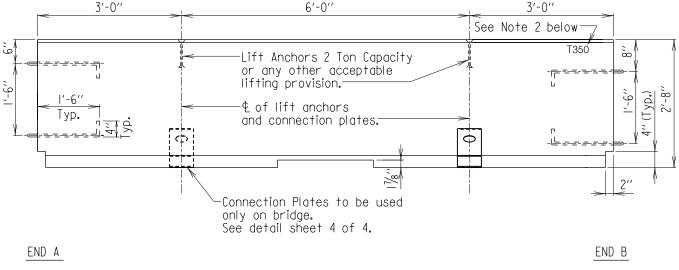
GROUT COMPOSITION

Any areas of bridge decks, to remain in place, damaged as a result of anchoring temporary concrete barriers (anchor holes, etc.) shall be repaired to the satisfaction of the Engineer using an epoxy grout conforming to 902.II (d).

> APPROVAL STATE OF MARYLAND
> DEPARTMENT OF TRANSPORTATION C.S Freedman DIRECTOR STATE HIGHWAY ADMINISTRATION OFFICE OF STRUCTURES DATE: 10/21/2013 VERSION TEMPORARY PRECAST DOUBLE FACE F-TYPE CONCRETE BARRIER 1.0 SHEET ___ OF_ 4 DETAIL NO. MOT-102

MAINTENANCE 유



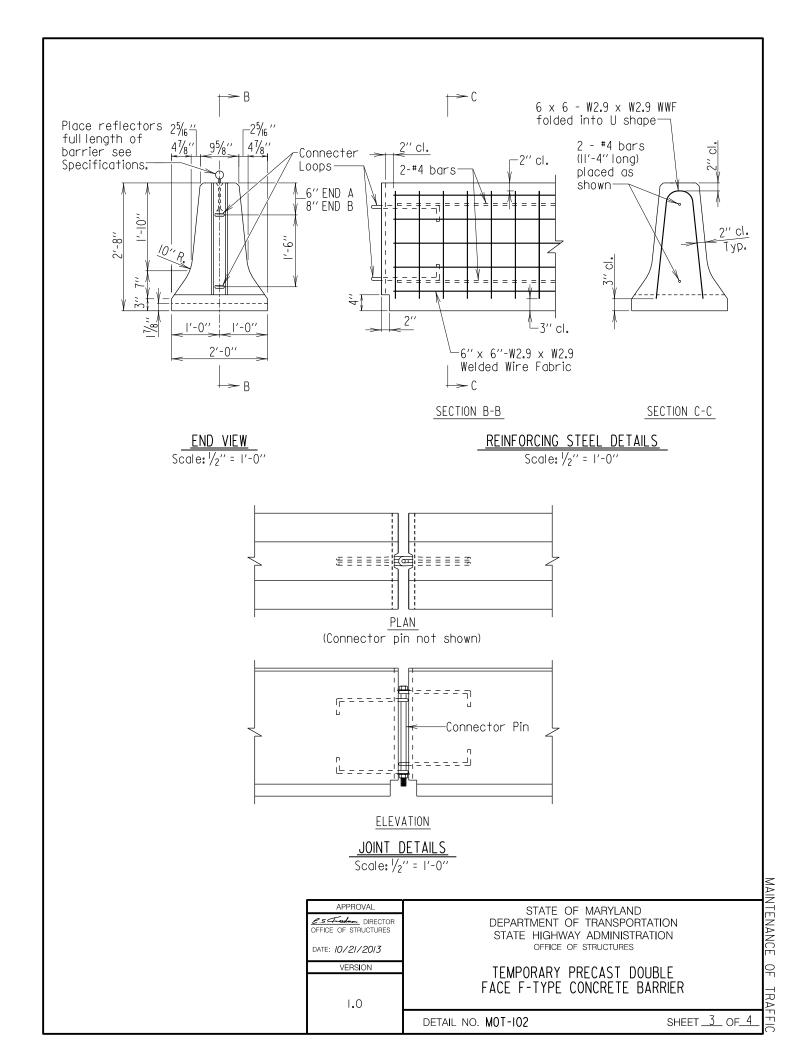


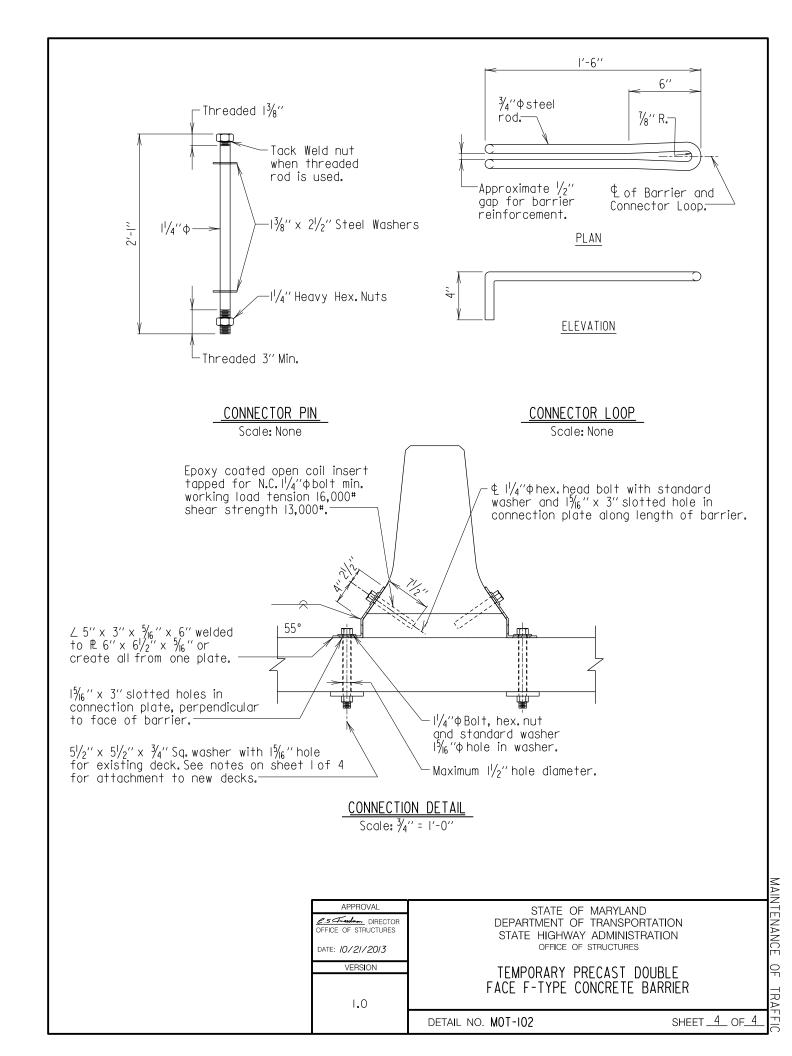
ELEVATION
Scale: 1/2" = 1'-0"

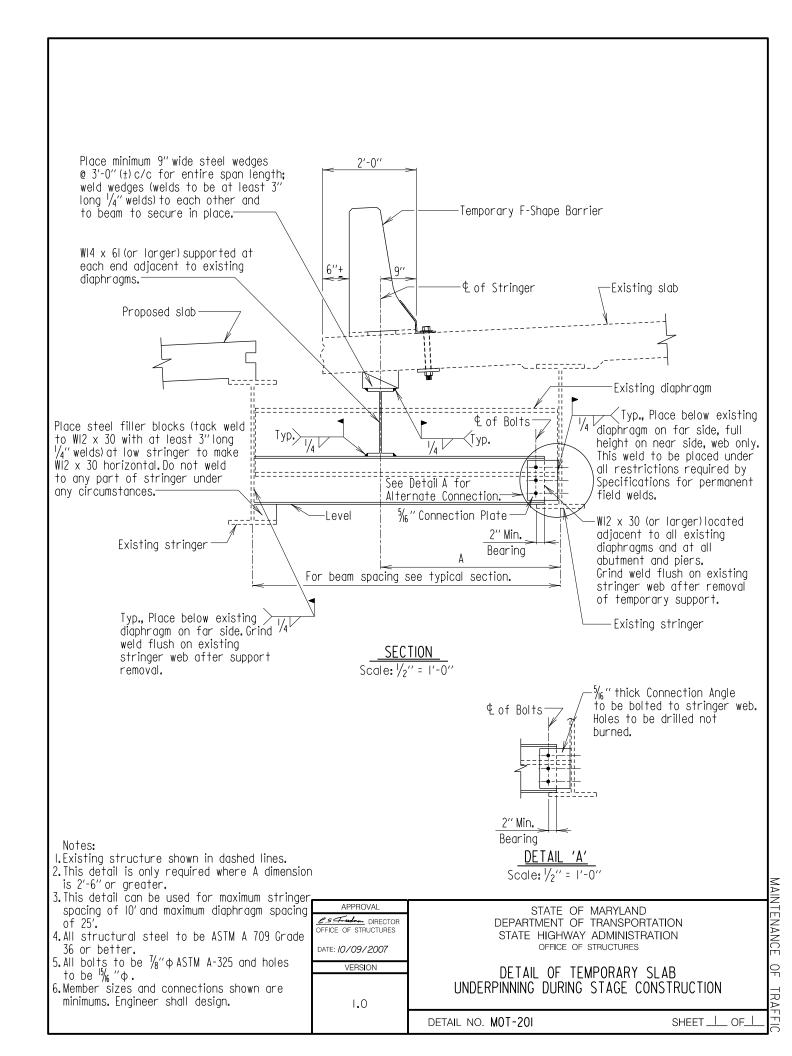
Notes:

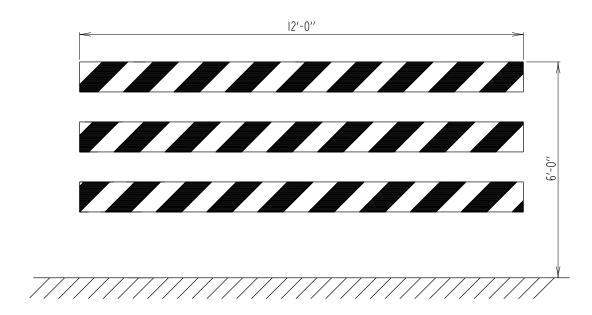
- I. One connector pin shall be furnished with each barrier. The cost of the connector pin shall be incidental to the item precast temporary concrete barrier.
- 2.All barriers shall have "T350" imprinted on top end of barrier. Imprint shall have a minimum depth of 1/4" and a minimum height of 2".

APPROVAL	STATE OF MARYL	AND	
C.S Freedman DIRECTOR OFFICE OF STRUCTURES	DEPARTMENT OF TRANS STATE HIGHWAY ADMIN	SPORTATION	
DATE: 10/21/2013	OFFICE OF STRUCTU	JRES	
VERSION	TEMPORARY PRECAST DOUBLE		
I . O	FACE F-TYPE CONCRETE BARRIER		
	detail no. MOT-102	SHEET 2 OF 4	









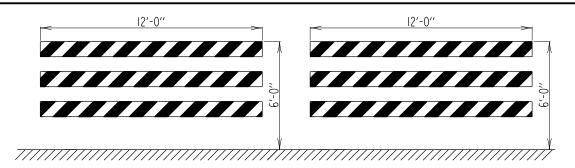
ELEVATION Scale: 3/8" = 1'-0"

Notes:

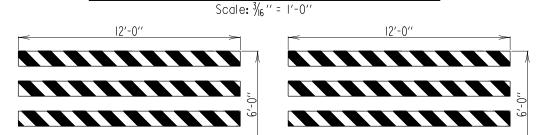
- I. Type III Barricade shall conform to NCHRP Report 350 and the MUTCD except that all barricades to close structures shall be I2 ft.long by 6 ft.high.
- 2. Striping shall be reflectorized alternate orange and white colors. Right (R) Barricade shown. (L) barricade shall have stripes sloping in opposite direction. If barricades are to be used close road, striping shall be reflectorized alternate white and red colors.
- 3. Barricade shall be lighted if required by location.
- 4. Type III Barricades shall be selected from the Preapproved List maintained by the Office of Materials and Technology. Procedures for adding products to the prequalified list may be obtained from the Office of Materials and Technology.
- 5. If signing is attached to the movable barricade, the signs shall be placed so that no more than 1/3 of the reflective surface of the barricade shall be covered.

APPROVAL P.5 Floor DIRECTOR OFFICE OF STRUCTURES DATE: 07/24/2007	STATE OF MARYLAND DEPARTMENT OF TRANSPORTATION STATE HIGHWAY ADMINISTRATION OFFICE OF STRUCTURES	
VERSION	TEMPORARY MOVABLE BARRICADE	
	detail no. MOT-301	SHEET 1 OF 2

MAIN ENANCE OF TRAFFIC



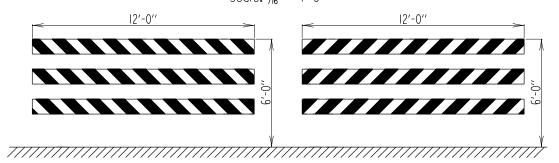
ELEVATION-ROAD CLOSED, TRAFFIC DIRECTED TO LEFT



ELEVATION-ROAD CLOSED, TRAFFIC DIRECTED TO RIGHT Scale: 3/6" = 1'-0"

12'-0"

ELEVATION-ROAD CLOSED, TRAFFIC DIRECTED TO EITHER SIDE Scale: 3/6" = 1'-0"



ELEVATION-ROAD CLOSED USING WHITE AND RED STRIPES

Scale: 3/16" = 1'-0"

1.0

APPROVAL

STATE OF MARYLAND
DEPARTMENT OF TRANSPORTATION
OFFICE OF STRUCTURES

DATE: 10/24/2007

VERSION

STATE HIGHWAY ADMINISTRATION
OFFICE OF STRUCTURES

TEMPORARY MOVABLE BARRICADE

DETAIL NO. MOT-301

SHEET 2 OF 2

MAINTENANCE